AutomaTech

AutomaTech Solution Brief

Advantage Licensing FAQ

October 2016 - SB-RLS-001A



Advantage Licensing FAQ



Solution Brief Overview:

This solution brief covers the top 4 most frequently asked questions regarding the new Advantage licensing, and best practices for configurations, that are otherwise not listed in the advantage licensing guides

The topics covered are as follows:

- 1. License Alias naming can help you keep track of your licenses
- 2. License expiration FAQs differences between: license, lease, and GlobalCare expiration dates
- 3. Identifying license information using the license client
- 4. Setting the license servers IP address best practices



Advantage Licensing FAQ



Detailed Explanation of the topics:

- 1. <u>License Aliasing:</u> Advantage Licensing has a feature that allows you to give a computer or hardware key an alias name within the license client. Aliasing allows you to change the name of the system you are licensing to whatever you would like it to be, in order to easily identify which license has been given to what specific machine from the license server.
- 2. <u>Lease, License, and GlobalCare Expiration dates:</u> There are major differences between these different expiration dates, that has often led to some confusion regarding what each of these dates refer to. There are three different expiration dates that you may have, depending on your contract(s), software, and licensing methods used. This guide is to help explain the differences.
- 3. <u>Identifying licenses:</u> The license client has the ability to create a report that includes all of the license information, including: license activation codes, customer name, CSN, creation & expiration dates, as well as license source, type, and number of licensed products.
- 4. <u>Setting the IP of the license server:</u> By default, the "local server connection URL" is set to http://localhost, but we have run into issues with this setup, specifically on machines that host both the license server and client on a single computer, that use a firewall.

Advantage Licensing FAQ

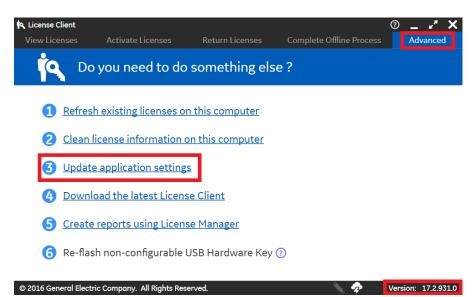
Topic #1

License aliasing:

Important when using a license server:

- 1. First open up the license client (Version 17.2.931.0 used)
- 2. Click on the 'Advanced' tab in the upper right-hand corner
- Select #3 ('Update application settings')
- 4. On the left, select 'Device Alias'
- 5. Change the name of the device alias







Advantage Licensing FAQ



Topic #1 Continued License aliasing:



- When you change the device name, make sure it's something that makes sense (remember this will be the name of this licensed computer that shows up on the license server, that could potentially have multiple client computers, so being able to identify them is important!)
- Please Note The alias name for the machine will only store in the license server if you change the alias name before any licenses have been added to the computer from the license server! If you already have licenses and wish to do this, you must return the license(s), change the alias, and then re-license the client.

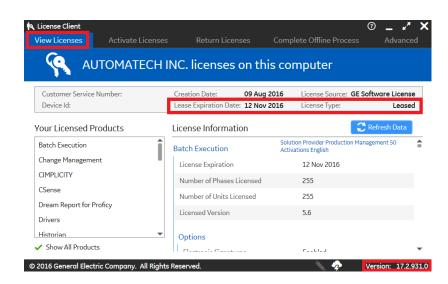
Advantage Licensing FAQ

Topic #2

<u>Lease, License, and GlobalCare expirations:</u> What are the differences?

License server lease: The license client can go 21 days without communications with the license server, before the license will no longer work, and this is what is referred to as the 21 day lease. Whenever the license client is on the same network as the license server, the server will attempt to communicate to the license client once a day, and every time they do, they extend that lease back out to 21 days automatically. The lease expiration should always be 21 days away when everything is working properly.







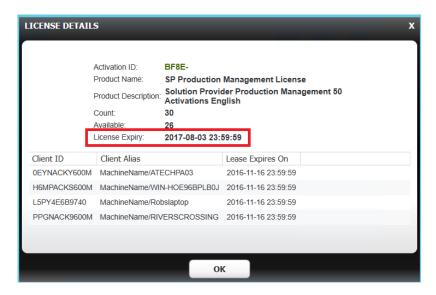
Advantage Licensing FAQ

Topic #2 Continued

<u>Lease, License, and GlobalCare expirations:</u> What are the differences?

 <u>License expiration:</u> This is the date that your license will expire; it will no longer work after this date, and you will need a new license to continue operation. As a note, only: Demo, Service Provider(SP), OEM, and test bed licenses have actual expiration dates.







Advantage Licensing FAQ



Topic #2 Continued

Lease, License, and GlobalCare expirations: What are the differences?

• <u>GlobalCare expiration:</u> GlobalCare support contracts have their own expiration date, which will end your product support if they expire – but this is completely separate from license expiration dates; You can have your GlobalCare expire and your licenses will still be valid, unless your licenses have expiration dates that have already passed.

GlobalCare

Stay Operational • Stay Current

Cutting Edge Support
Assuring Your
Operational Outcomes



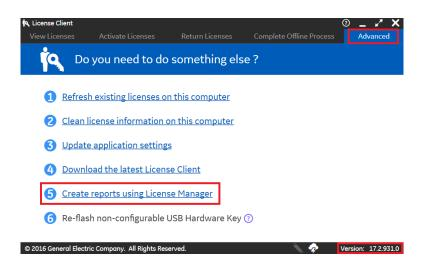
Advantage Licensing FAQ

Topic #3

<u>Identifying license information</u>, From the license client

- If you need to find out anything regarding licensing information, you can generate a file from the license client that will report all of this info into a text file, here is how to generate this file:
- First open the license client (Version 17.2.931.0 used)
- In the upper right hand of the license client, click the 'Advanced' tab
- From the Advanced tab, select option #5 (Create reports using license manager)







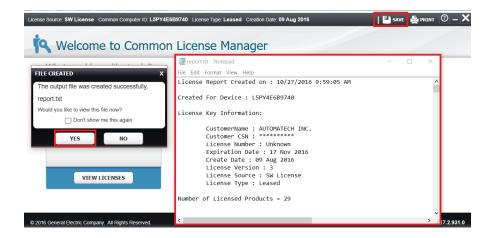
Advantage Licensing FAQ

Automa**Tech**®

Topic #3 Continued

<u>Identifying license information</u>, From the license client

- Once the new window pops up, click 'Save' in the upper right hand of the window
- Choose a location to save, and then open up the file that was just generated.
- This file will now show you everything about the license(s) that are installed on your computer (or hardware key, depending on what you are using)





Advantage Licensing FAQ



Topic #4

<u>Setting the license servers IP address:</u> This only applies when using a license client and server together on the same machine.

- The fist step is to open the Proficy License Client (Version 17.2.931.0 used)
- Next, go to the 'Activate Licenses' page
- From the Activate Licenses page, select #2 (Yes, for this computer from a local license server)
- On the 'Lease licenses from a local license server' page, make sure to set the 'Local Server connection URL' to the IP address of the license server (machine or VM) instead of using the default 'Local host', if you have both the client and server on the same machine.
- Example: http://localhost
 - This will ensure that the license client will be able to connect with the license server, without firewall issues, to extend the license server lease back to 21 days. If issues persist, port 3333 will need to have an exception made to get through. (this is the port that the license server uses for communications by default, but can be changed if necessary) This is because the license server still goes out to the network, and then back to the machine, so a firewall or antivirus could still interfere with communications depending on the configurations of your system. A symptom of this issue would be if the license server lease date is not 21 days away, or if the license and lease has been broken already from lack of communication.

Advantage Licensing FAQ



Supporting Materials:

- GE Customer Center Help and Support: https://digitalsupport.ge.com/communities/CC Contact
- GE Advantage License Installer https://ge-ip.force.com/communities/en_US/Article/GE-Intelligent-Platforms-Software-Product-Licensing
- GE Advantage License FAQ: https://ge-ip.force.com/communities/en_US/Article/Advantage-Licensing-Frequently-Asked-Questions-FAQs?Type=Article_kav
- For questions contact AutomaTech Technical Support @ 508-830-0088 x3 or <u>Support@Automatech.com</u>



AutomaTech

Thank you! Please contact AutomaTech or visit www2.automatech.com/solution-briefs for additional information on future Solution Briefs and technology